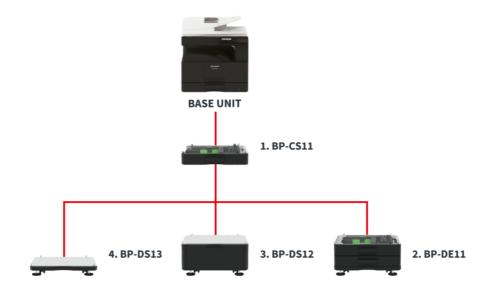
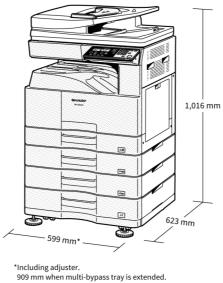
# Configurations



Configurations may differ per sales region. Please contact your local Sharp representative for further information.

# **Dimensions**



Shown with optional equipment.



## Options

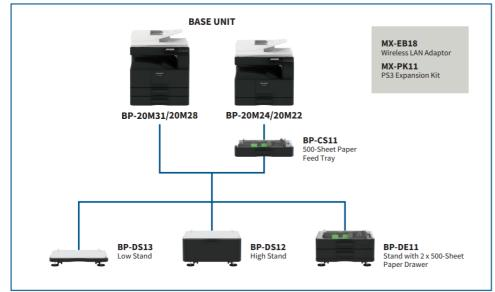
#### **Base Unit**

BP-CS11 500-Sheet Paper Drawer
500 sheets\*, A3W – A5R (60- 220 g/m2)
BP-DE11 Stand with 2 x 500-Sheet Paper Drawers
500 sheets\* each for lower and upper trays, A3W – A5R (60 – 220 g/m2)
BP-DS12 High Stand
BP-DS13 Low Stand
\* Number of sheets based on 80 g/m2.
Note: If you install the MFP on the floor, Sharp recommends setting it up on a stand (BP-DS13, BP-DS12, or BP-DE11). This set-up also requires the BP-CS11.

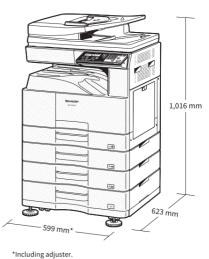
Printing MX-PK11 PS3 Expansion Kit Adobe PostScript®3TM expansion kit Connectivity

MX-EB18 Wireless LAN Adaptor Enables connection to wireless networks

### SYSTEM CONFIGURATION



Certain optional equipment may not be available in some areas.



909 mm when multi bypass tray is extended.

Shown with optional equipment.



www.sharp.eu